C1038P6









Emergency Standby Power (ESP):

Applicable for supplying power to varying electrical load for the duration of power interruption of a reliable utili ty source. Emergency Standby Power (ESP) is in accordance with ISO 8528. Fuel Stop power in accordance with ISO 3046, AS 2789, DIN 6271 and BS 5514.

Prime Power (PRP):

Applicable for supplying power to varying electrical load for unlimited hours. Prime Power (PRP) is in accordance with ISO 8528. Ten percent overload capabili ty is avai lable in accordance with ISO 3046, AS 2789, DIN 6271 and BS 5514.

Continuous Power (COP):

Applicable for supplying power continuously to a constant electrical load for unlimited hours. Continuous Power (COP) in accordance with ISO 8528, ISO 3046, AS 2789, DIN6271 and BS 5514.

POWERZOO generators are CE certified and conform to the following Directives:

- •EN 12100: 2010, EN ISO 8528-13: 2016, EN 60204-1: 2018,
- •EN 61000-6-2: 2019, 2006/42/CE Machinery safety
- •2014/35/EU Low voltage
- •2014/30/EU Electromagnetic compatibility
- •Power according to ISO 8528 and ISO 3046
- $\mbox{^{\circ}}\mbox{Ambient}$ reference conditions 1000 mbar, 25 $\mbox{^{\circ}}\mbox{^{\circ}}\mbox{^{\circ}}$ C, 30% relative humidity. Information based on standard specification equipment unless otherwise stated.

	GENERATOR MODEL			C1038P6	
	Generator specificationsl		PRP	ESP	
•	Power	kW/kVA	820/1025	900/1125	
(2)	Rated speed	r.p.m.	1800		
v	Available voltages	V	220~480		
50 60 HZ	Frequency	Hz	60		
3	Phase		3-PH		
	Power factor	Cos Φ	0.8		
	Fuel cons 100%	L/H	207		
	Starting power	VDC	24V		
	Recommended battery	Ah	120		
	Number of batteries		4		
	Auxiliary voltage	А	35		







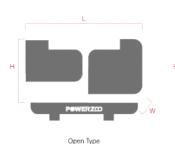


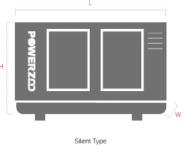






Dimension and Weight





	DIMENSION		OPEN TYPE	SILENT TYPE
◎問	Length (L)	mm	4410	5812
	Width (W)	mm	2000	2240
	Height (H)	mm	2250	2550
Kg	Dry Weight	kg	7850	10970
	Fuel tank	L	TBD	TBD

POWERZOO has the right to modify any feature without prior notice. Weights and dimensions based on standard products. Illustrations may include optional equipment. Technical data described in this catalogue correspond to the available information at the moment of printing. The illustrations and images are indicative and may not coincide in their entirety with the product. Industrial design under patent.



C1038P6 Powered by Cummins®







Engine Specifications

ENGINE	Cummins [®]
Engine model	QST30-G3
Number of cylinders	12
Cylinder arrangement	50° Vee
Cycle	Four stroke
Aspiration	Turbocharged & low temp
Bore × Stroke	140 × 165 mm
Displacement	30.48 L
Compression ratio	14:01
Prime power/Speed	910/1800 (kW/rpm)
Standby power/Speed	1007/1800 (kW/rpm)
Governor type	ECM
Cooling system (open type)	40°C tropical radiator
Cooling system (silent type)	50°C tropical radiator

ENGINE	Cummins [®]
Total lubrication system capacity	154 L
Coolant capacity (engine)	79 L
Speed stability (%)	≤1%
Start type	Electrical
Engine water flow to engine	14.2 L/S
Coolant ratio	50% ethylene glycol; 50% v
Exhaust gas temperature	575℃
Exhaust gas flow	2980 L/min
Intake air flow	1005 L /S
Consumption @ 100% load ESP	228 L/H
Consumption @ 100% load PRP	207 L/H
Consumption @ 75% load PRP	154 L/H
Consumption @ 50% load PRP	106 L/H



Features:

- •Diesel engine
- •4-stroke cycle
- •Water-cooled

- •Dry air filter
- •Radiator with pusher fan
- •Moving parts protection
- •Radiator water level sensor (Optional)
- •55 degree radiator (Optional)

- Jacket coolant heater (Optional)
- •Lube oil heater (Optional)
- •Engine filter heater (Optional)
- •Fuel inlet line heater (Optional)
- •Heavy duty air filter (Optional)



Alternator Specification

ALTERNATOR	
Exciter type	Brushless, self-excited
Power factor	0.8
Voltage adjust range	≥5%

ALTERNATOR	
Voltage regulation NL-FL	≤±1.0%
Insulation grade	Н
Protection grade	IP23



Options:

- •AREP/PMG/EBS
- •Air inlet filter (5% deration)
- •louver (5% deration)
- •Space heater
- •Digital AVR
- •Severe environmental impregnation
- •Stator sensor
- •PT100

- •Rotor sensor
- •Double bearing
- •Drip proof cover
- •Terminal box IP44



E-mail: info@powerzoos.com Tel: +86 13358296663

C1038P6




















Controller Functions

OPTIONAL CONFIGURATION	Stand-alone Basic	Stand-alone Advanced	Synchronization Basic	Synchronization Advanced
Voltage between phases	•	•	•	•
Voltage between neutral and phase	•	•	•	•
Current intensities	•	•	•	•
Frequency	•	•	•	•
Apparent power (kVA)	•	•	•	•
Active power (kW)	•	•	•	•
Reactive power (kVAr)	•	•	•	•
Power factor	•	•	•	•
Coolant temperature	•	•	•	•
Oil pressure	•	•	•	•
Battery voltage	•	•	•	•
R.P.M.	•	•	•	•
Battery charge alternator voltage	•	•	•	•
High water temperature by sensor	•	•	•	•
Low oil pressure by sensor	•	•	•	•
Unexpected shutdown	•	•	•	•
Fuel storage by sensor	•	•	•	•
Stop failure/Start failure	•	•	•	•
Overspeed/Underspeed	•	•	•	•

● Standard ○ Optional



E-mail: info@powerzoos.com Tel: +86 13358296663

C1038P6 Powered by Cummins®





OPTIONAL CONFIGURATION	Stand-alone Basic	Stand-alone Advanced	Synchronization Basic	Synchronization Advanced
Emergency stop	•	•	•	•
High/Low frequency	•	•	•	•
High/Low voltage	•	•	•	•
Short-circuit	•	•	•	•
Incorrect phase sequence	•	•	•	•
Inverse power	•	•	•	•
Overload	•	•	•	•
Total hour counter	•	•	•	•
Kilowatt meter	•	•	•	•
Starts valid counters	•	•	•	•
Maintenance	•	•	•	•
USB	•	•	•	•
Software for PC	•	•	•	•
Alarm history	•	•	•	•
External start	•	•	•	•
Start inhibition	•	•	•	•
Mains failure start	•	•	•	•
Pre-heating engine control	•	•	•	•
Fuel transfer control	•	•	•	•
Engine temperature control	•	•	•	•
Programmable alarms	•	•	•	•
Genset start function in test mode	•	•	•	•
Programmable outputs	•	•	•	•
Multilingual	•	•	•	•
RS485		•	•	•
Modbus IP		•	•	•
J1939		•	•	•
Synchronization			•	•
Mains synchronization				•
Fuel level (%)	0	0	0	0
Low water level	0	0	0	0
GSM/GPRS modem	0	0	0	0
Remote screen	0	0	0	0



E-mail: info@powerzoos.com Tel: +86 13358296663